

DAILY BULLION REPORT

4 Nov 2024

- BULLDEX
- GOLD
- SILVER



Kedia Stocks & Commodities Research Pvt. Ltd.







BULLDEX SNAPSHOT

Commodity	Expiry	Open	High	Low	Close	% Change
MCXBULLDEX	26-Nov-24	19550.00	19613.00	19550.00	19583.00	0.45
MCXBULLDEX	24-Dec-24	0.00	0.00	0.00	19727.00	0.00

BULLION SNAPSHOT

Commodity	Expiry	Open	High	Low	Close	% Change
GOLD	5-Dec-24	78849.00	78950.00	78673.00	78867.00	0.56
GOLD	5-Feb-25	79315.00	79469.00	79300.00	79419.00	0.60
GOLDMINI	5-Dec-24	78600.00	78887.00	78550.00	78829.00	0.50
GOLDMINI	3-Jan-25	79075.00	79399.00	78902.00	79153.00	0.51
SILVER	5-Dec-24	94924.00	95699.00	94876.00	95483.00	0.90
SILVER	5-Mar-25	97462.00	98174.00	97421.00	97966.00	0.85
SILVERMINI	29-Nov-24	94898.00	95500.00	94601.00	95279.00	-0.67
SILVERMINI	28-Feb-25	97202.00	98173.00	97202.00	97952.00	0.61

OPEN INTEREST SNAPSHOT

Commodity	Expiry	% Change	% Oi Change	Oi Status
MCXBULLDEX	26-Nov-24	0.45	0.00	Short Covering
MCXBULLDEX	24-Dec-24	0.00	0.00	Long Liquidation
GOLD	5-Dec-24	0.56	0.66	Fresh Buying
GOLD	5-Feb-25	0.60	-0.93	Short Covering
GOLDMINI	5-Dec-24	0.50	-0.77	Short Covering
GOLDMINI	3-Jan-25	0.51	0.33	Fresh Buying
SILVER	5-Dec-24	0.90	-0.50	Short Covering
SILVER	5-Mar-25	0.85	0.00	Short Covering
SILVERMINI	29-Nov-24	0.79	-0.67	Short Covering
SILVERMINI	28-Feb-25	0.78	0.61	Fresh Buying

INTERNATIONAL BULLION SNAPSHOT

Commodity	Open	High	Low	Close	% Change
Gold \$	2733.36	2740.41	2732.70	2738.45	0.20
Silver \$	32.32	32.55	32.31	32.50	0.16

RATIOS

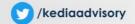
Ratio	Price	Ratio	Price	Ratio	Price
Gold / Silver Ratio	82.60	Silver / Crudeoil Ratio	15.95	Gold / Copper Ratio	93.03
Gold / Crudeoil Ratio	13.17	Silver / Copper Ratio	112.62	Crudeoil / Copper Ratio	7.06

Disclaimer: http://bit.ly/2ziDavw











Page No. 2





Important levels for Jewellery/Bullion Dealers



Booking Price for Sellers	Booking Price for Buyers
79177.00	78557.00
79387.00	78347.00



Booking Price for Sellers	Booking Price for Buyers
96203.00	94763.00
96963.00	94003.00



Booking Price for Sellers	Booking Price for Buyers
84.25	83.89
84.47	83.67



Booking Price for Sellers	Booking Price for Buyers		
2753.40	2728.10		
2766.30	2715.20		



Booking Price for Sellers	Booking Price for Buyers
32.89	32.07
33.20	31.76

Click here for download Kedia Advisory Special Research Reports

















Disclaimer: http://bit.ly/2ziDavw

kediaadvisory.com









Page No. 3

Technical Snapshot



SELL GOLD DEC @ 79000 SL 79200 TGT 78700-78500. MCX

Observations

Gold trading range for the day is 78555-79105.

Gold gains amid U.S. job growth slowed sharply in October

Nonfarm payrolls rose by 12,000 in October, well below market expectations of 113,000.

India's gold imports, rose by 21.78 percent to \$27 billion during April-September this fiscal.

India's gold demand in 2024 is likely to fall to its lowest in four years as a rally in prices to a record high is seen denting purchases

OI & Volume



GOLD FEB-DEC	552.00
GOLDMINI JAN-DEC	324.00

Trading Levels

Commodity	Expiry	Close	R2	R1	PP	\$1	\$2
GOLD	5-Dec-24	78867.00	79105.00	78985.00	78830.00	78710.00	78555.00
GOLD	5-Feb-25	79419.00	79565.00	79490.00	79395.00	79320.00	79225.00
GOLDMINI	5-Dec-24	78829.00	79090.00	78960.00	78755.00	78625.00	78420.00
GOLDMINI	3-Jan-25	79153.00	79650.00	79400.00	79150.00	78900.00	78650.00
Gold \$		2738.45	2744.71	2741.30	2737.00	2733.59	2729.29

Disclaimer: http://bit.ly/2ziDavw













Technical Snapshot



SELL SILVER DEC @ 95900 SL 96500 TGT 95000-94400. MCX

Observations

Silver trading range for the day is 94530-96180.

Silver gains after as US jobs growth slowed substantially brining again the possibility of speed up in interest rate cuts.

The US economy added only 12K jobs in October, compared to market expectations of 113K

The US GDP expanded by an annualized 2.8% in the third quarter, slightly below market expectations of a 3% rise.

US inflation data exceeded expectations and jobless claims dropped, pointing to continued labor market strength.

OI & Volume



Spread

SILVER MAR-DEC	2483.00
SILVERMINI FEB-NOV	2673.00

Trading Levels

Commodity	Expiry	Close	R2	R1	PP	\$1	\$2
SILVER	5-Dec-24	95483.00	96180.00	95835.00	95355.00	95010.00	94530.00
SILVER	5-Mar-25	97966.00	98610.00	98290.00	97855.00	97535.00	97100.00
SILVERMINI	29-Nov-24	95279.00	96025.00	95650.00	95125.00	94750.00	94225.00
SILVERMINI	28-Feb-25	97952.00	98750.00	98350.00	97775.00	97375.00	96800.00
Silver \$		32.50	32.69	32.59	32.45	32.35	32.21

Disclaimer: http://bit.ly/2ziDavw











Gold gains after an aggressive decline in job growth in the US drove investors toward the safety. The US economy added 12K jobs in October 2024, well below a downwardly revised 223K in September and forecasts of 113K. Political uncertainty in the US supported gold, as the prospects for another Trump presidency raised expectations of expansionary fiscal policy and higher tariffs, leading investors to hold gold.


India demand picks up slightly as key festival nears - Gold demand in India ticked up ahead of a key festival but record-high prices discouraged many retail buyers from making their usual festive purchases. Indian dealers offered a discount of up to \$4 an ounce over official domestic prices down from last week's discount of \$8. In Singapore, gold was sold between a discount of \$1.00 and \$2.20 premium. In Singapore, demand for bullion typically increases during Diwali but high prices have jewellers concerned about low activity this time. Meanwhile, dealers in top gold consumer China offered discounts of \$16-\$20 versus last week's \$3-\$14 discounts. In Hong Kong, gold was sold between a \$1.00 discount and a \$1.00 premium. In Japan, traders quoted a \$0.75 discount to a \$1 premium.

India's gold demand to hit four – year low amid price rally- India's gold demand in 2024 is likely to fall to its lowest in four years as a rally in prices to a record high is seen denting purchases during the peak festival season in the December quarter, the World Gold Council (WGC) said. Gold demand in the world's second-biggest consumer of the precious metal could stand between 700 and 750 metric tons in 2024, the lowest since 2020 and down from last year's 761 tons, Sachin Jain, CEO of WGC's Indian operations told. Indian gold consumption in the July-September quarter rose 18% to 248.3 tons, as investment demand jumped 41% and jewellery demand increased 10% in the quarter, the WGC said. India's physically backed gold exchange-traded funds (ETFs) have registered a sixth consecutive month of inflows in September and their holdings rose to 52.6 tons, up from 43.3 tons in January, WGC data showed.

Rising investor gold demand offsets lower jewellery buying in Q3 - Global gold demand excluding over-the-counter (OTC) trading was steady year-on-year at 1,176.5 metric tons in the third quarter as higher investment activity offset reduced jewellery consumption, the WGC said. "Resurgent professional flows combined with solid bar and coin investment will offset weaker consumer demand and slower central bank buying" for gold in 2024, the WGC, said in a quarterly report. Total demand for gold, including opaque OTC trading, rose 5% to 1,313 tons, a record for a third quarter, the WGC said. It estimates the OTC flows – investment from institutional, high-net-worth investors and family offices – at 136.5 tons in July-September, up 97%. Physically-backed gold exchange traded funds (ETFs) saw the first positive quarter since the first quarter of 2022 with inflows of 95 tons, while bar and coin investment fell 9%.

China Jan – Sept gold consumption slides 11% as high prices deter buying appetite - China's gold consumption in the first three quarters of 2024 slid 11.18% from the same period a year ago to 741.732 metric tons as high prices dented buying interest for jewellery products, the state-backed gold association said. Gold jewellery buying, which accounts for 53.9% of total consumption, slipped during January to September to 400.038 tons, down 27.53% from the prior year period, data from the China Gold Association showed. "Gold prices have been on the rise over the first three quarters, affecting jewellery buying, although the rapid development of new e-commerce models such as live streaming and instant retail has driven the growth of small gram gold jewelry consumption," the association said. China's gold output from domestically produced raw materials dipped by 1.17% to 268.068 tons in the first three quarters of the year.

Disclaimer: http://bit.ly/2ziDavw

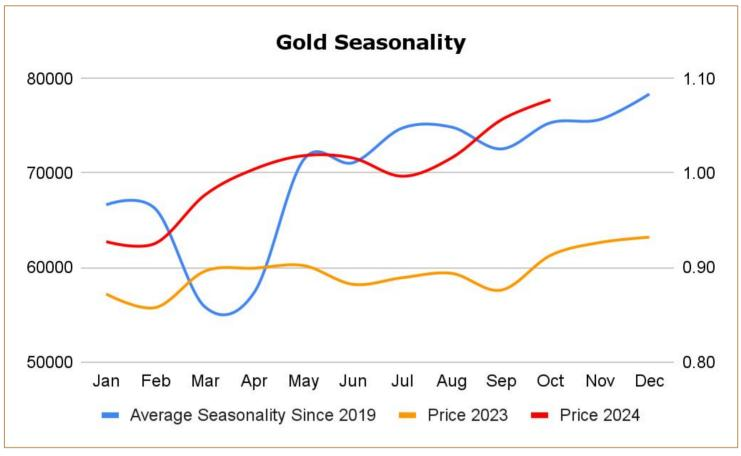


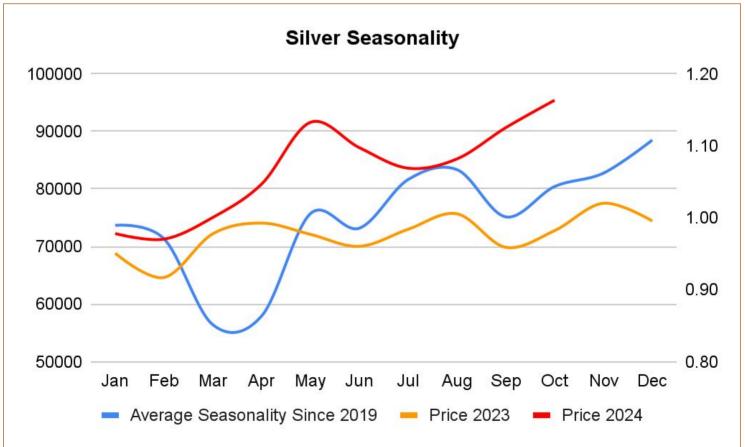












Disclaimer: http://bit.ly/2ziDavw

kediaadvisory.com





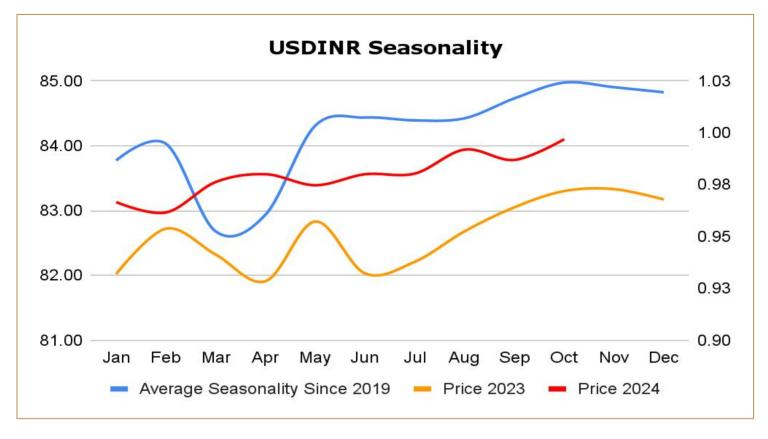




USDINR Seasonality & Economical Data

04 Nov 2024





Weekly Economic Data

Date	Curr.	Data
Nov 4	EUR	Spanish Manufacturing PMI
Nov 4	EUR	German Final Manufacturing PMI
Nov 4	EUR	Final Manufacturing PMI
Nov 4	EUR	Sentix Investor Confidence
Nov 4	USD	Factory Orders m/m
Nov 5	EUR	Spanish Unemployment Change
Nov 5	EUR	ECOFIN Meetings
Nov 5	USD	Trade Balance
Nov 5	USD	ISM Services PMI
Nov 5	USD	Presidential Election
Nov 6	EUR	German Factory Orders m/m
Nov 6	EUR	German Final Services PMI
Nov 6	EUR	Final Services PMI

Date	Curr.	Data
Nov 6	USD	Crude Oil Inventories
Nov 7	EUR	German Industrial Production m/m
Nov 7	EUR	German Trade Balance
Nov 7	EUR	Retail Sales m/m
Nov 7	USD	Unemployment Claims
Nov 7	USD	Prelim Nonfarm Productivity q/q
Nov 7	USD	Prelim Unit Labor Costs q/q
Nov 7	USD	Final Wholesale Inventories m/m
Nov 7	USD	Natural Gas Storage
Nov 8	USD	Federal Funds Rate
Nov 8	EUR	French Trade Balance
Nov 8	EUR	Italian Industrial Production m/m
Nov 8	EUR	Italian Retail Sales m/m

Disclaimer: http://bit.ly/2ziDavw

kediaadvisory.com









This Report is prepared and distributed by Kedia Stocks & Commodities Research Pvt Ltd. Our SEBI REGISTRATION NUMBER - INH000006156. for information purposes only. The recommendations, if any, made herein are expressions of views and/or opinions and should not be deemed or construed to be neither advice for the purpose of purchase or sale through KSCRPL nor any solicitation or offering of any investment /trading opportunity. These information/opinions/ views are not meant to serve as a professional investment guide for the readers. No action is solicited based upon the information provided herein. Recipients of this Report should rely on information/data arising out of their own investigations. Readers are advised to seek independent professional advice and arrive at an informed trading/investment decision before executing any trades or making any investments. This Report has been prepared on the basis of publicly available information, internally developed data and other sources believed by KSCRPL to be reliable. KSCRPL or its directors, employees, affiliates or representatives do not assume any responsibility for or warrant the accuracy, completeness, adequacy and reliability of such information/opinions/ views. While due care has been taken to ensure that the disclosures and opinions given are fair and reasonable, none of the directors, employees, affiliates or representatives of KSCRPL shall be liable for any direct, indirect, special, incidental, consequential, punitive or exemplary damages, including lost profits arising in any way whatsoever from the information/opinions/views contained in this Report. The possession, circulation and/or distribution of this Report may be restricted or regulated in certain jurisdictions by appropriate laws. No action has been or will be taken by KSCRPL in any jurisdiction (other than India), where any action for such purpose (s) is required. Accordingly, this Report shall not be possessed, circulated and/ or distributed in any such country or jurisdiction unless such action is in compliance with all applicable laws and regulations of such country or jurisdiction. KSCRPL requires such a recipient to inform himself about and to observe any restrictions at his own expense, without any liability to KSCRPL. Any dispute arising out of this Report shall be subject to the exclusive jurisdiction of the Courts in India.



KEDIA STOCKS & COMMODITIES RESEARCH PVT LTD

Mumbai, India

SEBI REGISTRATION NUMBER - INHO00006156

For more details, please contact: +91 93234 06035 / 96195 51022

Email: info@kediaadvisory.com

Regd.Off.: 1, 2, 3 & 4, 1st Floor, Tulip Bldg, Flower Valley Complex, Khadakpada Circle, Kalyan-(W), Mumbai-421301